# Chem 452 - Lecture 7 Carbohydrates 111109

Carbohydrates are one of the four major classes of biomolecules, which include the proteins, lipids and nucleic acids. In terms of total mass, carbohydrates make up the largest fraction of biomolecules in the biosphere. Carbohydrates have the basic chemical formula  $(\text{CH}_2\text{O})_n$  and derive their diversity of structure from the the multiple stereoisomers that they can form. They play many important biological roles, including sources and storage forms of chemical energy, components of nucleic acids, and structural roles such as cell walls. The are also found covalently bonded to proteins and lipids, where they play important roles in cell-cell communication.

#### Problem

#### Question:

Draw the structure of the  $\beta$ -anomer of the disaccharide formed by linking D-galactose to D-glucose using a  $\beta(1->4)$  alycosidic bond.

(β-D-galactopyranosyl-(1-4)-β-D-glucopyranose)

Name a natural source for this disaccharide.

What is the more common name for this disaccharide?

Chem 452, Lecture 7 - Carbohydrates 2

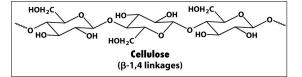
### Complex Carbohydrates

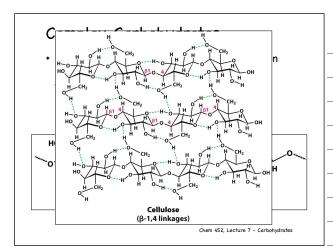
- Multiple monosaccharides can combine using glycosidic bonds to form oligosaccharides and polysaccharides
  - \* Cellulose is a homopolymer of glucose joined by  $\beta$ -1,4 glycosidic bonds.

Chem 452, Lecture 7 - Carbohydrates

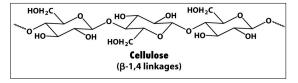
### Complex Carbohydrates

- + Cellulose is the most prevalent biomolecule in terms of mass
- · It is very resistant to degradation.
  - · Forms insoluble fibers
  - $\dot{}$  Few organisms have the enzyme (cellulase), required to hydrolyze the  $\beta\text{--}1,4$  linkage





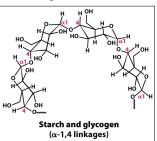
- + Cellulose is the most prevalent biomolecule in terms of mass
- It is very resistant to degradation.
- · Forms insoluble fibers
- $\dot{}$  Few organisms have the enzyme (cellulase), required to hydrolyze the  $\beta\text{--}1,4$  linkage



Chem 452, Lecture 7 - Carbohydrates

### Complex Carbohydrates

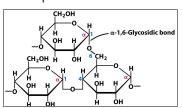
\* Amylose (Starch) is a homopolymer of glucose joined by  $\alpha$ -1,4 glycosidic bonds.



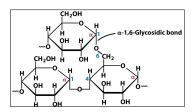
Chem 452, Lecture 7 - Carbohydrates

### Complex Carbohydrates

\* Amylopectin (another form of Starch) and Glycogen are are homopolymers of glucose joined by  $\alpha$ -1,4 glycosidic bonds, along with  $\alpha$ -1,6 branch points.

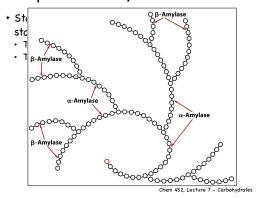


- + Starch (plants) and glycogen (animals) are storage forms of glucose.
- · They are water soluble and easily hydrolyzed
- They have a very open structure.



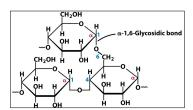
Chem 452, Lecture 7 - Carbohydrates

#### Complex Carbohydrates



### Complex Carbohydrates

- + Starch (plants) and glycogen (animals) are storage forms of glucose.
- · They are water soluble and easily hydrolyzed
- They have a very open structure.



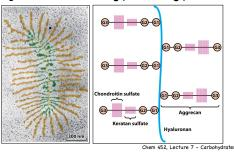
Chem 452, Lecture 7 - Carbohydrates

### Complex Carbohydrates

- \* **Proteoglycans** are a combination of protein and oligosaccharides called **glycosaminoglycans**.
  - They are used to cushion and lubricate joins.

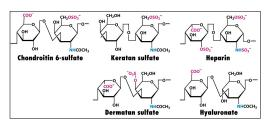


\* **Proteoglycans** are a combination of protein and oligosaccharides called **glycosaminoglycans**.



### Complex Carbohydrates

 Glycosaminoglycans are highly charged and very hydrophyllic



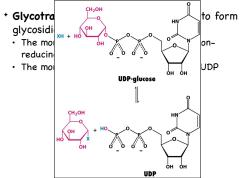
Chem 452, Lecture 7 - Carbohydrates

## Complex Carbohydrates

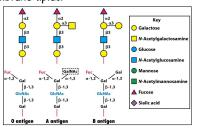
- \* Glycotransferases are enzymes used to form glycosidic bond.
  - The monosaccharides are added to the nonreducing end.
- $\cdot$  The monosaccharides are activated with UDP

Chem 452, Lecture 7 - Carbohydrates

# Complex Carbohydrates



 The human ABO blood types are determined by oligosaccharides attached to proteins and membrane lipids.



Chem 452, Lecture 7 - Carbohydrates

#### Complex Carbohydrates

Question:

Can you speculate on way persons with blood type "O" can serve as universal donors.

A can give blood only to A

B can give blood only to B

AB can give blood to A, B, AB

O can give blood to A, B, AB, O

Chem 452, Lecture 7 - Carbohydrates

### Complex Carbohydrates

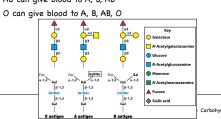
Question:

\*\*Can you speculate on way persons with blood type "O" can serve as universal donors.

A can give blood only to A

B can give blood only to B

AB can give blood to A, B, AB



Complex Carbohydrates

Question:

Can you speculate on way persons with blood type "O" can serve as universal donors.

A can give blood only to A

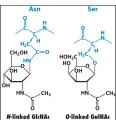
B can give blood only to B

AB can give blood to A, B, AB

O can give blood to A, B, AB, O

### Glycoproteins

- + Membrane and extracellular proteins are often glycosylated with oligosaccharides.
  - These linked to either serine or asparagine residues.

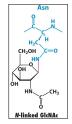


Chem 452, Lecture 7 - Carbohydrates

### Glycoproteins

 N-linked oligosaccharides attached at specific sequences.

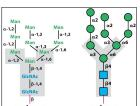
> Asn-X-Ser Asn-X-Thr

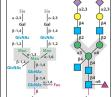


Chem 452, Lecture 7 - Carbohydrates

## Glycoproteins

+ N-linked oligosaccharides have a pentasaccharide core.






Chem 452, Lecture 7 - Carbohydrates

### Glycoproteins

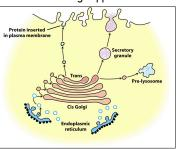
 Erthropoietin stimulates RBC production and contains examples of both N-linked and O-linked oligosaccharides.





### Glycoproteins

+ Glycosylation takes place in the endoplasmic reticulum and the Golgi apparatus.



Chem 452, Lecture 7 - Carbohydrates

### Glycoproteins

- The influenza virus enters its host cells by recognizing specific oligosaccharides on the host cells surface.
  - The viral protein hemagglutinin recognizes and binds to the oligosaccharides

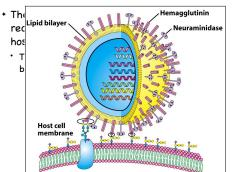
Chem 452, Lecture 7 - Carbohydrates

## Glycoproteins

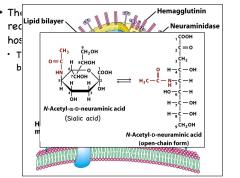
- The influenza virus enters its host cells by recognizing specific oligosaccharides on the host cells surface.
  - The viral protein hemagglutinin recognizes and binds to the oligosaccharides

Chem 452, Lecture 7 - Carbohydrates

# Glycoproteins

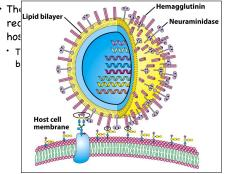


# Glycoproteins



Chem 452, Lecture 7 - Carbohydrates

# Glycoproteins



Chem 452, Lecture 7 - Carbohydrates

### Next up

+ Unit IV, Lecture 8 – Lipids and Cell Membranes (Chapter 12)